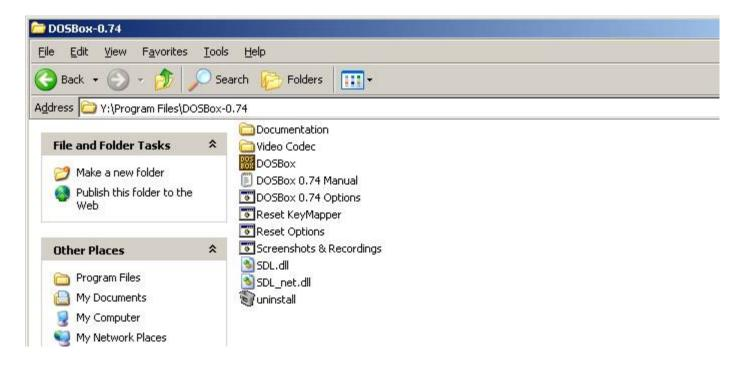
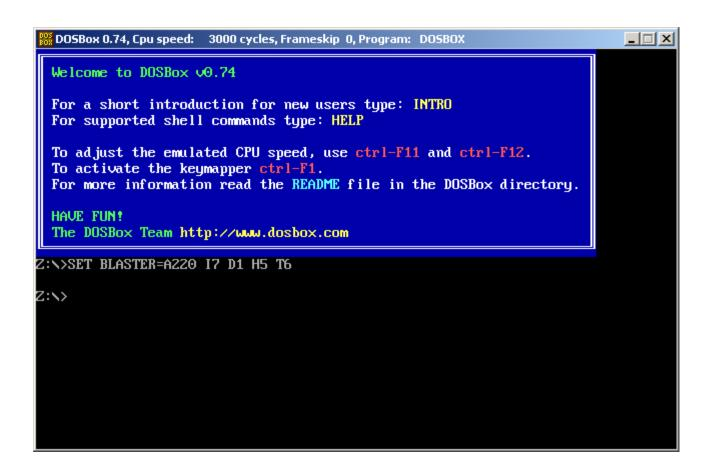
You can use DOSBOX to execute SNOBOL4.exe , download it from http://vulms.vu.edu.pk/Courses/CS508/Downloads/DOSBox-0.74.zip ,

## Here are the steps:

1) After extracting run DOSBox.exe, A Command prompt will appear,





2) On this command prompt Mount the directory which contains SNOBOL4.exe with mount command , as my SNOBOL4.exe in directory D:\CS508

Command will be mount C D:\CS508



Welcome to DOSBox v0.74

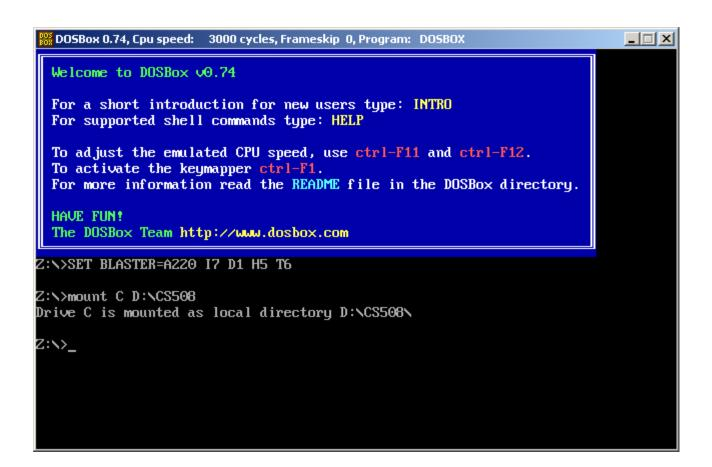
For a short introduction for new users type: INTRO
For supported shell commands type: HELP

To adjust the emulated CPU speed, use ctrl-F11 and ctrl-F12.
To activate the keymapper ctrl-F1.
For more information read the README file in the DOSBox directory.

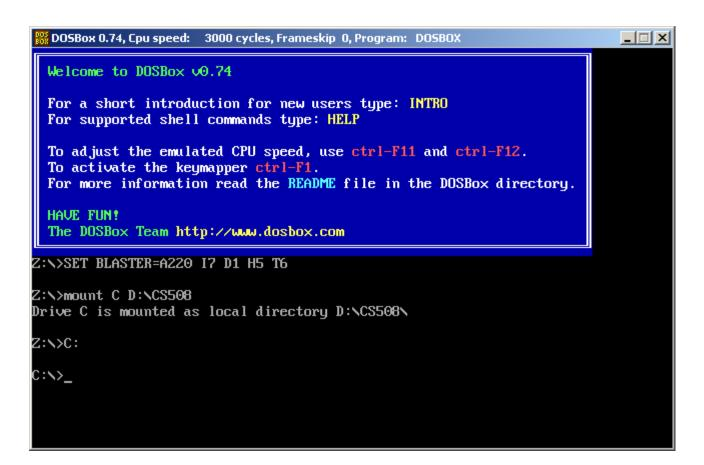
HAUE FUN!
The DOSBox Team http://www.dosbox.com

Z:\>SET BLASTER=A220 I7 D1 H5 T6

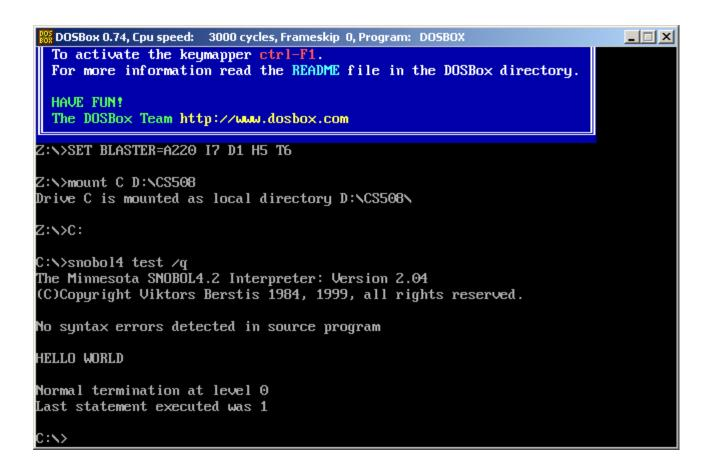
Z:\>mount C D:\CS508\_



3) No Change to C Drive with command C:



4) Now run the SNOBOL4.exe



navigate to the directory which your SNOBOL.exe is , then run the command to compile the code.