APA Style

American Psychological Association (APA) style calls for (1) brief documentation in parentheses near each in-text citation and (2) complete documentation in a list of references at the end of your text. The models in this chapter draw on the *Publication Manual of the American Psychological Association*, 6th edition (2010). Additional information is available at www.apastyle.org.

A DIRECTORY TO APA STYLE

In-Text Documentation 139

- 1. Author named in a signal phrase 139
- 2. Author named in parentheses 140
- 3. Authors with the same last name 140
- 4. Two authors 140
- 5. Three or more authors 141
- 6. Organization or government as author 141
- 7. Author unknown 141
- 8. Two or more works cited together 142
- 9. Two or more works by one author in the same year 142
- 10. Source quoted in another source 142
- 11. Work without page numbers 142
- 12. An entire work 143
- 13. Personal communication 143

Notes 143

Reference List 144

BOOKS 144

Documentation Map: Book 146

- 1. One author 145
- 2. Two or more works by the same author 145
- 3. Two or more authors 145
- 4. Organization or government as author 147
- 5. Author and editor 147
- 6. Edited collection 147
- 7. Work in an edited collection 147
- 8. Unknown author 148
- 9. Edition other than the first 148
- 10. Translation 148
- 11. Multivolume work 148
- 12. Article in a reference book 149

PERIODICALS 149

Documentation Map: Article in a Magazine 151

- 13. Article in a journal paginated by volume 150
- 14. Article in a journal paginated by issue 150
- 15. Article in a magazine 150
- 16. Article in a newspaper 152
- 17. Article by an unknown author 152
- 18. Book review 152
- 19. Letter to the editor 152

ONLINE SOURCES 153

Documentation Map: Work from a Website 155

Documentation Map: Article in a Journal with DOI 156

Documentation Map: Article Accessed through a Database with DOI 157

- 20. Work from a nonperiodical website 153
- 21. Article in an online periodical 154
- 22. Article available only through a database 158
- 23. Article or chapter in a Web document or online reference work 158
- 24. Electronic book 158
- 25. Wiki entry 159
- 26. Online discussion source 159
- 27. Blog entry 159
- 28. Online video 160
- 29. Podcast 160

OTHER KINDS OF SOURCES 160

- 30. Film, video, or DVD 160
- 31. Music recording 160
- 32. Proceedings of a conference 160
- 33. Television program 161
- 34. Software or computer program 161
- 35. Government document 161
- 36 Dissertation 162
- 37. Technical or research report 162

Throughout this chapter, you'll find models and examples that are color-coded to help you see how writers include source information in their texts and reference lists: tan for author or editor, yellow for title, gray for publication information: place of publication, publisher, date of publication, page number(s), and so on.

APA-a In-Text Documentation

Brief documentation in your text makes clear to your reader precisely what you took from a source and, in the case of a quotation, precisely where (usually, on which page) in the source you found the text you are quoting.

PARAPHRASES and SUMMARIES are more common than QUOTATIONS in APA-style projects. See R-4 for more on all three kinds of citation. As you cite each source, you will need to decide whether to name the author in a signal phrase—"as McCullough (2001) wrote"—or in parentheses—"(McCullough, 2001)." Note that APA requires you to use the past tense or present perfect tense for verbs in SIGNAL PHRASES: "Moss (2003) argued," "Moss (2003) has argued."

1. AUTHOR NAMED IN A SIGNAL PHRASE

If you are quoting, you must give the page number(s). You are not required to give the page number(s) with a paraphrase or a summary, but APA encourages you to do so, especially if you are citing a long or complex work; most of the models in this chapter do include page numbers.

AUTHOR QUOTED

Put the date in parentheses right after the author's name; put the page in parentheses as close to the quotation as possible.

McCullough (2001) described John Adams as having "the hands of a man accustomed to pruning his own trees, cutting his own hay, and splitting his own firewood" (p. 18).

Notice that in this example, the parenthetical reference with the page number comes *after* the closing quotation marks but *before* the period at the end of the sentence.

AUTHOR PARAPHRASED

Put the date in parentheses right after the author's name; follow the date with the page.

John Adams's hands were those of a laborer, according to McCullough (2001, p. 18).

2. AUTHOR NAMED IN PARENTHESES

If you do not mention an author in a signal phrase, put his or her name, a comma, and the year of publication in parentheses as close as possible to the quotation, paraphrase, or summary.

AUTHOR QUOTED

Give the author, date, and page in one parenthesis, or split the information between two parentheses.

One biographer (McCullough, 2001) has said John Adams had "the hands of a man accustomed to pruning his own trees, cutting his own hay, and splitting his own firewood" (p. 18).

AUTHOR PARAPHRASED OR SUMMARIZED

Give the author, date, and page in one parenthesis toward the beginning or the end of the paraphrase.

John Adams's hands were those of a laborer (McCullough, 2001, p. 18).

3. AUTHORS WITH THE SAME LAST NAME

If your reference list includes more than one person with the same last name, include initials in all documentation to distinguish the authors from one another.

Eclecticism is common in contemporary criticism (J. M. Smith, 1992, p. vii).

4. TWO AUTHORS

Always mention both authors. Use and in a signal phrase, but use an ampersand (&) in parentheses.

Carlson and Ventura (1990, p. v) wanted to introduce Julio Cortázar, Marjorie Agosín, and other Latin American writers to an audience of English-speaking adolescents.

According to the Peter Principle, "In a hierarchy, every employee tends to rise to his level of incompetence" (Peter & Hull, 1969, p. 26).

5. THREE OR MORE AUTHORS

In the first reference to a work by three to five persons, name all contributors. In subsequent references, name the first author followed by et al., Latin for "and others." Whenever you refer to a work by six or more contributors, name only the first author, followed by et al. Use and in a signal phrase, but use an ampersand (&) in parentheses.

Faigley, George, Palchik, and Selfe (2004, p. xii) have argued that where there used to be a concept called *literacy*, today's multitude of new kinds of texts has given us *literacies*.

Peilen et al. (1990, p. 75) supported their claims about corporate corruption with startling anecdotal evidence.

6. ORGANIZATION OR GOVERNMENT AS AUTHOR

If an organization name is recognizable by its abbreviation, give the full name and the abbreviation the first time you cite the source. In subsequent citations, use only the abbreviation. If the organization does not have a familiar abbreviation, always use its full name.

FIRST CITATION

(American Psychological Association [APA], 2008)

SUBSEQUENT CITATIONS

(APA, 2008)

7. AUTHOR UNKNOWN

Use the complete title if it is short; if it is long, use the first few words of the title under which the work appears in the reference list.

Webster's New Biographical Dictionary (1988) identifies William James as "American psychologist and philosopher" (p. 520).

A powerful editorial asserted that healthy liver donor Mike Hurewitz died because of "frightening" faulty postoperative care ("Every Patient's Nightmare," 2007).

8. TWO OR MORE WORKS CITED TOGETHER

If you cite multiple works in the same parenthesis, place them in the order that they appear in your reference list, separated by semicolons.

Many researchers have argued that what counts as "literacy" is not necessarily learned at school (Heath, 1983; Moss, 2003).

9. TWO OR MORE WORKS BY ONE AUTHOR IN THE SAME YEAR

If your list of references includes more than one work by the same author published in the same year, order them alphabetically by title, adding lowercase letters ("a," "b," and so on) to the year.

Kaplan (2000a) described orderly shantytowns in Turkey that did not resemble the other slums he visited.

10. SOURCE QUOTED IN ANOTHER SOURCE

When you cite a source that was quoted in another source, let the reader know that you used a secondary source by adding the words as cited in.

During the meeting with the psychologist, the patient stated repeatedly that he "didn't want to be too paranoid" (as cited in Oberfield & Yasik, 2004, p. 294).

11. WORK WITHOUT PAGE NUMBERS

Instead of page numbers, some electronic works have paragraph numbers, which you should include (preceded by the abbreviation *para.*) if you are referring to a specific part of such a source. In sources with neither page nor paragraph numbers, refer readers to a particular part of the source if possible, perhaps indicating a heading and the paragraph under the heading.

Russell's dismissals from Trinity College at Cambridge and from City College in New York City have been seen as examples of the controversy that marked his life (Irvine, 2006, para. 2).

12. AN ENTIRE WORK

You do not need to give a page number if you are directing readers' attention to an entire work.

Kaplan (2000) considered Turkey and Central Asia explosive.

When you are citing an entire website, give the URL in the text. You do not need to include the website in your reference list. To cite part of a website, see no. 20 on page 153.

Beyond providing diagnostic information, the website for the Alzheimer's Association includes a variety of resources for family and community support of patients suffering from Alzheimer's (http://www.alz.org).

13. PERSONAL COMMUNICATION

Cite email, telephone conversations, interviews, personal letters, messages from nonarchived electronic discussion sources, and other personal texts as *personal communication*, along with the person's initial(s), last name, and the date. You do not need to include such personal communications in your reference list.

L. Strauss (personal communication, December 6, 2006) told about visiting Yogi Berra when they both lived in Montclair, New Jersey.

APA-b Notes

You may need to use content notes to give an explanation or information that doesn't fit into your text. To signal a content note, place a superscript numeral at the appropriate point in your text. Put the notes on a separate page with the heading Notes, after your text but before the reference list. If you have multiple notes, number them consecutively throughout your text. Here is an example from In Search of Solutions: A New Direction in Psychotherapy (2003).

TEXT WITH SUPERSCRIPT

An important part of working with teams and one-way mirrors is taking the consultation break, as at Milan, BFTC, and MRI.¹

CONTENT NOTE

¹It is crucial to note here that, while working within a team is fun, stimulating, and revitalizing, it is not necessary for successful outcomes. Solution-oriented therapy works equally well when working solo.

APA-c Reference List

A reference list provides full bibliographic information for every source cited in your text with the exception of entire websites and personal communications. See page 164 for guidelines on preparing such a list; for a sample reference list, see page 169.

Books

For most books, you'll need to provide the author, the publication date, the title and any subtitle, and the place of publication and publisher.

IMPORTANT DETAILS FOR CITING BOOKS

- AUTHORS: Use the author's last name but replace the first and middle names with initials (D. Kinder for Donald Kinder).
- DATES: If more than one year is given, use the most recent one.
- TITLES: Capitalize only the first word and proper nouns and proper adjectives in titles and subtitles.
- PUBLICATION PLACE: Give city followed by state (abbreviated) or country, if outside the United States (for example, Boston, MA; London, England; Toronto, Ontario, Canada). If more than one city is given, use the first. Do not include the state or country if the publisher is a university whose name includes that information.

 PUBLISHER: Use a shortened form of the publisher's name (Little, Brown for Little, Brown and Company), but retain Association, Books, and Press (American Psychological Association, Princeton University Press).

1. ONE AUTHOR

Author's Last Name, Initials. (Year of publication). *Title*. Publication City, State or Country: Publisher.

Lewis, M. (2003). Moneyball: The art of winning an unfair game. New York, NY: Norton.

2. TWO OR MORE WORKS BY THE SAME AUTHOR

If the works were published in different years, list them chronologically.

- Lewis, B. (1995). *The Middle East: A brief history of the last 2,000 years.* New York, NY: Scribner.
- Lewis, B. (2003). *The crisis of Islam: Holy war and unholy terror.* New York, NY: Modern Library.

If the works were published in the same year, list them alphabetically by title, adding "a," "b," and so on to the year.


- Kaplan, R. D. (2000a). The coming anarchy: Shattering the dreams of the post cold war. New York. NY: Random House.
- Kaplan, R. D. (2000b). Eastward to Tartary: Travels in the Balkans, the Middle East, and the Caucasus. New York, NY: Random House.

3. TWO OR MORE AUTHORS

For two to seven authors, use this format.

- First Author's Last Name, Initials, Next Author's Last Name, Initials, & Final Author's Last Name, Initials. (Year of publication). *Title*. Publication City, State or Country: Publisher.
- Levitt, S. D., & Dubner, S. J. (2005). Freakonomics: A rogue economist explores the hidden side of everything. New York, NY: Morrow.

BOOK



Carroll, S. B. (2005). Endless forms most beautiful: The new science of evo devo and the making of the animal kingdom. New York, NY: Norton.

For a work by eight or more authors, name just the first six authors, followed by three ellipses, and end with the final author (see no. 21 for an example from a magazine article).

4. ORGANIZATION OR GOVERNMENT AS AUTHOR

Sometimes a corporation or government organization is both author and publisher. If so, use the word Author as the publisher.

Organization Name or Government Agency. (Year of publication).

Title. Publication City, State or Country: Publisher.

Catholic News Service. (2002). Stylebook on religion 2000: A reference guide and usage manual. Washington, DC: Author.

5. AUTHOR AND EDITOR

Author's Last Name, Initials. (Year of edited edition). *Title*. (Editor's Initials Last Name, Ed.). Publication City, State or Country: Publisher. (Original work[s] published year[s])

Dick, P. F. (2008). *Five novels of the 1960s and 70s.* (J. Lethem, Ed.). New York, NY: Library of America. (Original works published 1964–1977)

6. EDITED COLLECTION

First Editor's Last Name, Initials, Next Editor's Last Name, Initials, & Final Editor's Last Name, Initials. (Eds.). (Year of edited edition). *Title*. Publication City, State or Country: Publisher.

Raviv, A., Oppenheimer, L, & Bar-Tal, D. (Eds.). (1999). How children understand war and peace: A call for international peace education. San Francisco, CA: Jossey-Bass.

7. WORK IN AN EDITED COLLECTION

Author's Last Name, Initials. (Year of publication). Title of article or chapter. In Initials Last Name (Ed.), *Title* (pp. pages). Publication City, State or Country: Publisher.

Harris, I. M. (1999). Types of peace education. In A. Raviv, L.

Oppenheimer, & D. Bar-Tal (Eds.), *How children understand*

war and peace: A call for international peace education (pp. 46–70). San Francisco, CA: Jossey-Bass.

8. UNKNOWN AUTHOR

Title. (Year of publication). Publication City, State or Country:
Publisher.

Webster's new biographical dictionary. (1988). Springfield, MA:
Merriam-Webster.

If the title page of a work lists the author as Anonymous, treat the reference-list entry as if the author's name were Anonymous, and alphabetize it accordingly.

9. EDITION OTHER THAN THE FIRST

Author's Last Name, Initials. (Year). *Title* (name or number ed.).

Publication City. State or Country: Publisher.

Burch, D. (2008). Emergency navigation: Find your position and shape your course at sea even if your instruments fail (2nd ed.). Camden. ME: International Marine/McGraw-Hill.

10. TRANSI ATION

Author's Last Name, Initials. (Year of publication). *Title* (Translator's Initials Last Name, Trans.). Publication City, State or Country: Publisher. (Original work published Year)

Hugo, V. (2008). Les misérables (J. Rose, Trans.). New York, NY: Modern Library. (Original work published 1862)

11. MULTIVOLUME WORK

Author's Last Name, Initials. (Year). *Title* (Vols. numbers). Publication City, State or Country: Publisher.

Nastali, D. P. & Boardman, P. C. (2004). *The Arthurian annals: The tradition in English from 1250 to 2000* (Vols. 1–2). New York, NY: Oxford University Press USA.

ONE VOLUME OF A MULTIVOLUME WORK

Author's Last Name, Initials. (Year). Title of whole work (Vol. number). Publication City, State or Country: Publisher. Spiegelman, A. (1986). Maus (Vol. 1). New York, NY: Random House.

12. ARTICLE IN A REFERENCE BOOK

UNSIGNED

Title of entry. (Year). In *Title of reference book* (Name or number ed., Vol. number, pp. pages). Publication City, State or Country: Publisher.

Macrophage. (2003). In Merriam-Webster's collegiate dictionary (10th ed., p. 698). Springfield, MA: Merriam-Webster.

SIGNED

Author's Last Name, Initials. (Year). Title of entry. In Title of reference book (Vol. number, pp. pages). Publication City, State or Country: Publisher.

Wasserman, D. E. (2006). Human exposure to vibration. In International encyclopedia of ergonomics and human factors (Vol. 2, pp. 1800-1801). Boca Raton, FL: CRC.

Periodicals

For most articles, you'll need to provide information about the author; the date; the article title and any subtitle; the periodical title; and any volume or issue number and inclusive page numbers. (APA also recommends including a DOI if one is available; for more on DOIs, see page 153. For an example of a journal article that shows a DOI, see no. 21.)

IMPORTANT DETAILS FOR CITING PERIODICALS

- AUTHORS: List authors as you would for a book.
- DATES: For journals, give year only. For magazines and newspapers, give year followed by a comma and then month or month and day.

- TITLES: Capitalize article titles as you would for a book. Capitalize
 the first and last words and all principal words of periodical titles.
 Do not capitalize a, an, the, or any prepositions or coordinating
 conjunctions unless they begin the title of the periodical.
- VOLUME AND ISSUE: For journals and magazines, give volume or volume and issue, depending on the journal's pagination method.
 For newspapers, do not give volume or issue.
- PAGES: Use *p*. or *pp*. for a newspaper article but not for a journal or magazine article. If an article does not fall on consecutive pages, give all the page numbers (for example, 45, 75–77 for a journal or magazine; pp. C1, C3, C5–C7 for a newspaper).

13. ARTICLE IN A JOURNAL PAGINATED BY VOLUME

Author's Last Name, Initials. (Year). Title of article. *Title of Journal,* volume, pages.

Gremer, J. R., Sala, A., & Crone, E. E. Disappearing plants: Why they hide and how they return. *Ecology*, *91*, 3407–3413.

14. ARTICLE IN A JOURNAL PAGINATED BY ISSUE

Author's Last Name, Initials. (Year). Title of article. *Title of Journal,* volume(issue), pages.

Weaver, C., McNally, C., & Moerman, S. (2001). To grammar or not to grammar: That is *not* the question! *Voices from the Middle,* 8(3), 17–33.

15. ARTICLE IN A MAGAZINE

If a magazine is published weekly, include the day and the month. If there are a volume number and an issue number, include them after the magazine title.

Author's Last Name, Initials. (Year, Month Day). Title of article. *Title* of Magazine, volume(issue), page(s).

Gregory, S. (2008, June 30). Crash course: Why golf carts are more hazardous than they look. *Time*, *171*(26), 53.

If a magazine is published monthly, include the month(s) only.

ARTICLE IN A MAGAZINE



Cullen, L. T. (2008, March 24). Freshen up your drink: Reusing water bottles is good ecologically, but is it bad for your health? How to drink smart. *Time*, 171(12), 65.

16. ARTICLE IN A NEWSPAPER

If page numbers are consecutive, separate them with a dash. If not, separate them with a comma.

Author's Last Name, Initials. (Year, Month Day). Title of article. *Title* of *Newspaper*, p(p). page(s).

Schneider, G. (2005, March 13). Fashion sense on wheels. *The Washington Post*, pp. F1, F6.

17. ARTICLE BY AN UNKNOWN AUTHOR

Title of article. (Year, Month Day). *Title of Periodical, volume*(issue), or p(p). page(s).

Hot property: From carriage house to family compound. (2004, December). *Berkshire Living*, 1(1), 99.

18. BOOK REVIEW

Reviewer's Last Name, Initials. (Date of publication). Title of review [Review of the book *Title of Work,* by Author's Initials Last Name]. *Title of Periodical, volume*(issue), or p(p), page(s).

Brandt, A. (2003, October). Animal planet [Review of the book Intelligence of apes and other rational beings, by D. R. Rumb & D. A. Washburn]. National Geographic Adventure, 5(10), 47.

If the review does not have a title, include the bracketed information about the work being reviewed, immediately after the date of publication.

19. LETTER TO THE EDITOR

Author's Last Name, Initials. (Date of publication). Title of letter [Letter to the editor]. *Title of Periodical, volume*(issue), or p(p). page(s).

Hitchcock, G. (2008, August 3). Save our species [Letter to the editor]. San Francisco Chronicle, p. P-3.

Online Sources

Not every online source gives you all the data that APA would like to see in a reference entry. Ideally, you will be able to list author's or editor's name; date of first electronic publication or most recent revision; title of document; information about print publication if any; and retrieval information: DOI (Digital Object Identifier, a string of letters and numbers that identifies an online document) or URL. In some cases, additional information about electronic publication may be required (title of site, retrieval date, name of sponsoring institution).

IMPORTANT DETAILS FOR CITING ONLINE SOURCES

- AUTHORS: List authors as you would for a print book or periodical.
- TITLES: For websites and electronic documents, articles, or books, capitalize title and subtitles as you would for a book; capitalize periodical titles as you would for a print periodical.
- DATES: After the author, give the year of the document's original publication on the Web or of its most recent revision. If neither of those years is clear, use n.d. to mean "no date." For undated content or content that may change (for example, a wiki entry), include the month, day, and year that you retrieved the document. You don't need to include the retrieval date for content that's unlikely to change.
- DOI OR URL: Include the DOI instead of the URL in the reference whenever one is available. If no DOI is available, provide the URL of the home page or menu page. If you do not identify the sponsoring institution, you do not need a colon before the URL or DOI. When a URL won't fit on the line, break the URL before most punctuation, but do not break http://.

20. WORK FROM A NONPERIODICAL WEBSITE

Author's Last Name, Initials. (Date of publication). Title of work. *Title*of site. DOI or Retrieved Month Day, Year (if necessary), from

URL

Cruikshank, D. (2009, June 15). Unlocking the secrets and powers of the brain. *National Science Foundation*. Retrieved from http://www.nsf.gov/discoveries/disc_summ.jsp?cntn_id=114979&org = NSF

To cite an entire website, include the URL in parentheses in an in-text citation. Do not list the website in your list of references.

21. ARTICLE IN AN ONLINE PERIODICAL

When available, include the volume number and issue number as you would for a print source. If no DOI has been assigned, provide the URL of the home page or menu page of the journal or magazine, even for articles that you access through a database.

ARTICLE IN AN ONLINE JOURNAL

Author's Last Name, Initials. (Year). Title of article. *Title of Journal*, *volume*(issue), pages. DOI or Retrieved from URL.

Corbett, C. (2007). Vehicle-related crime and the gender gap.

**Psychology, Crime & Law, 13, 245–263. doi:10.1080

/10683160600822022

ARTICLE IN AN ONLINE MAGAZINE

Author's Last Name, Initials. (Year, Month Day). Title of article. *Title*of Magazine, volume(issue). DOI or Retrieved from URL

Barreda, V. D., Palazzesi, L., Tellería, M. C., Katinas, L., Crisci, J. N., Bromer, K., . . . Bechis, F. Eocene Patagonia fossils of the daisy family. *Science*, *329*, 1621.

ARTICLE IN AN ONLINE NEWSPAPER

If the article can be found by searching the site, give the URL of the home page or menu page.

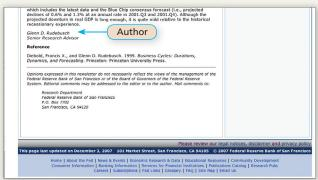
Author's Last Name, Initials. (Year, Month Day). Title of article. *Title*of Newspaper. Retrieved from URL

Collins, G. (2008, June 21). Vice is nice. *The New York Times*.

Retrieved from http://www.nytimes.com

WORK FROM A WEBSITE





Rudebusch, G. D. (2001, October 19). Has a recession already started? Federal Reserve Bank of San Francisco. Retrieved April 3, 2008, from http://www.frbsf.org/publications/economics/letter/2001/el2001-29.html

ARTICLE IN A JOURNAL WITH DOI

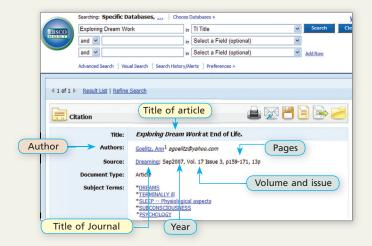


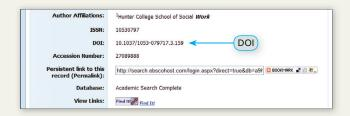
Hertwig, R. & Ortmann, A. (2008). Deception in experiments:

Revisiting the arguments in its defense. *Ethics & Behavior*,

18, 59–92. doi:10.1080/10508420701712990

ARTICLE ACCESSED THROUGH A DATABASE WITH DOI





Goerlitz, A. (2007). Exploring dream work at end of life. *Dreaming*, 17(3), 159–171. doi:10.1037/1053-079717.3.159

22. ARTICLE AVAILABLE ONLY THROUGH A DATABASE

Some sources, such as an out-of-print journal or rare book, can be accessed only through a database. When no DOI is provided, give either the name of the database or its URL.

Author's Last Name, Initials. (Year). Title of article. Title of Journal, volume(issue), pages. DOI or Retrieved from Name of database or URL

Simpson, M. (1972). Authoritarianism and education: A comparative approach. *Sociometry, 35*(2), 223–234. Retrieved from http://www.jstor.org/stable/2786619

23. ARTICLE OR CHAPTER IN A WEB DOCUMENT OR ONLINE REFERENCE WORK

For a chapter in a Web document or an article in an online reference work, give the URL of the chapter or entry if no DOI is provided.

Author's Last Name, Initials. (Year). Title of entry. In Initials Last Name (Ed.), *Title of reference work*. DOI or Retrieved from URL

Korfmacher, C. (2006). Personal identity. In J. Fieser & B. Dowden (Eds.), *Internet encyclopedia of philosophy*. Retrieved from http://www.iep.utm.edu/person-i/

24. ELECTRONIC BOOK

Author's Last Name, Initials. (Year). *Title of book*. DOI or Retrieved from URL

TenDam, H. (n.d.). Politics, civilization & humanity. Retrieved from http://onlineoriginals.com/showitem.asp?itemID=46&page=2

For an ebook based on a print version, include a description of the digital format in brackets after the book title.

Blain, M. (2009). The sociology of terror: Studies in power, subjection, and victimage ritual [Adobe Digital Editions version]. Retrieved from http://www.powells.com/sub/AdobeDigitalEditionsPolitics.html?sec_big_link=1

25. WIKI ENTRY

Give the entry title and the date of posting, or *n.d.* if there is no date. Then include the retrieval date, the name of the wiki, and the URL for the entry.

Title of entry. (Year, Month Day). Retrieved Month Day, Year, from
Title of wiki: URL

Discourse. (n.d.). Retrieved November 8, 2010, from Psychology Wiki: http://psychology.wikia.com/wiki/Discourse

26. ONLINE DISCUSSION SOURCE

If the name of the list to which to the message was posted is not part of the URL, include it after *Retrieved from*. The URL you provide should be for the archived version of the message or post.

Author's Last Name, Initials. (Year, Month Day). Subject line of message [Descriptive label]. Retrieved from URL

Baker, J. (2005, February 15). Re: Huffing and puffing [Electronic mailing list message]. Retrieved from American Dialect Society electronic mailing list: http://listserv.linguistlist.org/cgi-bin/wa?A2=ind0502C&L=ADS-L&P=R44

Do not include email or other nonarchived discussions in your list of references. Simply cite the sender's name in your text. See no. 13 on page 143 for guidelines on identifying such sources in your text.

27. BLOG ENTRY

Author's Last Name, Initials. (Year, Month Day). Title of post [Blog post]. Retrieved from URL

Collins, C. (2009, August 19). Butterfly benefits from warmer springs?
[Blog post]. Retrieved from http://www.intute.ac.uk
/blog/2009/08/19/butterfly-benefits-from-warmer-springs/

28. ONLINE VIDEO

Last Name, Initials (Writer), & Last Name, Initials (Producer). (Year, Month Day posted). *Title* [Descriptive label]. Retrieved from URL Coulter, J. (Songwriter & Performer), & Booth, M. S. (Producer). (2006, September 23). *Code monkey* [Video file]. Retrieved from http://www.youtube.com/watch?v=v4Wy7gRGgeA

29. PODCAST

- Writer's Last Name, Initials. (Writer), & Producer's Last Name, Initials. (Producer). (Year, Month Day). Title of podcast. *Title of site or program* [Audio podcast]. Retrieved from URL
- Britt, M. A. (Writer & Producer). (2009, June 7). Episode 97: Stanley
 Milgram study finally replicated. *The Psych Files Podcast*[Audio podcast]. Retrieved from http://www.thepsychfiles.com/

Other Kinds of Sources

30. FILM, VIDEO, OR DVD

Last Name, Initials (Producer), & Last Name, Initials (Director). (Year).

Title [Motion picture]. Country: Studio.

Wallis, H. B. (Producer), & Curtiz, M. (Director). (1942). Casablanca [Motion picture]. United States: Warner.

31. MUSIC RECORDING

Composer's Last Name, Initials. (Year of copyright). Title of song. On

Title of album [Medium]. City, State or Country: Label.

Veloso, C. (1997). Na baixado sapateiro. On Livros [CD]. Los Angeles,

CA: Nonesuch.

32. PROCEEDINGS OF A CONFERENCE

Author's Last Name, Initials. (Year of publication). Title of paper. In Proceedings Title (pp. pages). Publication City, State or Country: Publisher. Heath, S. B. (1997). Talking work: Language among teens. In Symposium about Language and Society–Austin (pp. 27–45). Austin: Department of Linguistics at the University of Texas.

33. TELEVISION PROGRAM

- Last Name, Initials (Writer), & Last Name, Initials (Director). (Year).

 Title of episode [Descriptive label]. In Initials Last Name

 (Producer), Series title. City, State or Country: Network.
- Mundy, C. (Writer), & Bernaro, E. A. (Director). (2007). In birth and death [Television series episode]. In E. A. Bernaro (Executive Producer), *Criminal minds*. New York, NY: NBC.

34. SOFTWARE OR COMPUTER PROGRAM

- Title and version number [Computer software]. (Year). Publication City, State or Country: Publisher.
- The Sims 2: Holiday edition [Computer software]. (2005). Redwood City, CA: Electronic Arts.

35. GOVERNMENT DOCUMENT

- Government Agency. (Year of publication). *Title*. Publication City, State or Country: Publisher.
- U.S. Department of Health and Human Services, Centers for Disease Control and Prevention. (2009). Fourth national report on human exposure to environmental chemicals. Washington, DC: Government Printing Office.

ONLINE GOVERNMENT DOCUMENT

- Government Agency. (Year of publication). *Title* (Publication No. [if any]). Retrieved from URL
- U.S. Department of Health and Human Services, National Institutes of Health, National Institute of Mental Health. (2006). *Bipolar disorder* (NIH Publication No. 06-3679). Retrieved from http://

www.nimh.nih.gov/health/publications/bipolar-disorder/ nimh-bipolar-adults.pdf

36. DISSERTATION

Include the database name and accession number for dissertations that you retrieve from a database.

Author's Last Name, Initials. (Year). *Title of dissertation* (Doctoral dissertation). Retrieved from Name of database. (accession number)

Knapik, M. (2008). Adolescent online trouble-talk: Help-seeking in cyberspace (Doctoral dissertation). Retrieved from ProQuest Dissertation and Theses database. (AAT NR38024)

For a dissertation that you access on the Web, include the name of the institution after Doctoral dissertation. For example: (Doctoral dissertation, University of North Carolina). End your citation with Retrieved from and the URL.

37. TECHNICAL OR RESEARCH REPORT

Author's Last Name, Initials. (Year). *Title of report* (Report number). Publication City, State or Country: Publisher.

Elsayed, T., Namata, G., Getoor, L., & Oard., D. W. (2008). *Personal name resolution in email: A heuristic approach* (Report No. LAMP-TR-150). College Park: University of Maryland.